

UNIVERSITY OF CAMBRIDGE INTERNATIONAL EXAMINATIONS International General Certificate of Secondary Education

	CANDIDATE NAME		
	CENTRE NUMBER	CANDIDATE NUMBER	
*			
8 6		0607/05	
%	Paper 5 (Core)		May/June 2011
2 8	Paper 5 (Core)		May/June 2011 1 hour
~		wer on the Question Paper	-

READ THESE INSTRUCTIONS FIRST

Write your Centre number, candidate number and name on all the work you hand in.

Write in dark blue or black pen.

Do not use staples, paper clips, highlighters, glue or correction fluid.

You may use a pencil for any diagrams or graphs.

DO NOT WRITE IN ANY BARCODES.

Answer all the questions.

You must show all relevant working to gain full marks for correct methods, including sketches.

In this paper you will also be assessed on your ability to provide full reasons and communicate your mathematics clearly and precisely.

At the end of the examination, fasten all your work securely together. The total number of marks for this paper is 24.

This document consists of 5 printed pages and 3 blank pages.



Answer all the questions.

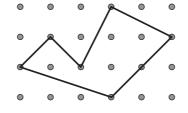
2

INVESTIGATION PICK'S EQUATION

In 1899 the Austrian mathematician Georg Pick found a method to work out the area of any polygon that has its vertices (corners) on a square grid.

His method used the number of dots (p) on the perimeter of the polygon and the number of dots (i) inside the polygon.

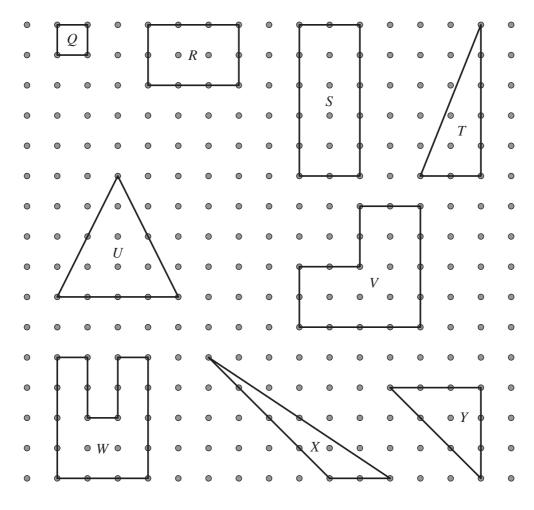
In the polygon shown, p = 7 and i = 4.



1 The diagram below shows 9 polygons, labelled *Q* to *Y*.

For the rectangle *R*, p = 10 and i = 2. Its area is $A = \text{length} \times \text{width} = 3 \times 2 = 6$ squares.

For the triangle X, p = 8 and i = 1. Its area is $A = \frac{1}{2} \times base \times height = \frac{1}{2} \times 2 \times 4 = 4$ squares.



© UCLES 2011

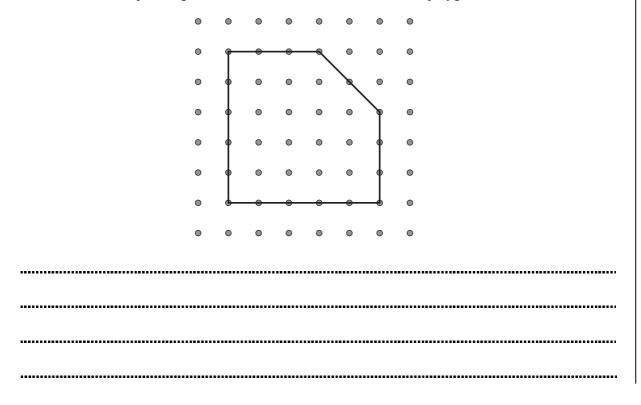
0607/05/M/J/11

Complete the table below.

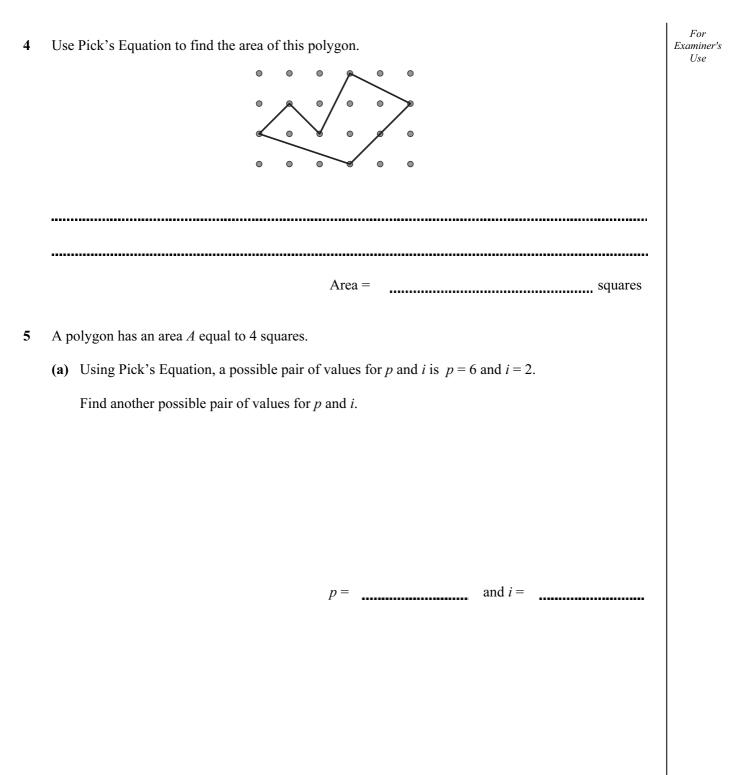
Polygon	Dots on perimeter <i>p</i>	Dots inside <i>i</i>	Area A	p + 2i - 2
Q		0		2
R	10	2	6	12
S	14			20
Т		2	5	
U	8			16
V	16		12	
W	18	2		
X	8	1	4	8
Y			$4\frac{1}{2}$	9

3

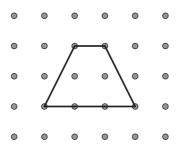
- 2 Use the table to write down an equation connecting p + 2i 2 with A. This is **Pick's Equation**.
- 3 Show that Pick's Equation gives the correct value for the area of this polygon.



.....



(b) The diagram below shows a quadrilateral with A = 4, p = 6 and i = 2.



Draw, on the square grid below, a quadrilateral with A = 4 and the pair of values for p and i that you found in **part (a)**.

•	•	•	۰	۰	•	•	۰	۰	۰	•	•	۰	۰	۰
۰	۰	•	•	•	•	۰	•	۰	•	•	•	•	•	•
•	•	•	۰	•	•	•	۰	۰	۰	•	۰	۰	۰	۰
۰	•	•	•	•	•	•	•	۰	۰	•	•	۰	۰	۰
•	•	•	•	•	•	•	•	۰	•	•	•	۰	•	•
•	•	•	•	•	•	•	•	•	•	•	•	•	•	•

6 For any polygon, explain why the value of *p* is greater than 2.

.....

7 Use Pick's Equation to show all the possible pairs of values for p and i when a polygon has an area A = 6.

.....

https://xtremepape.rs/

For Examiner's Use

BLANK PAGE

6

BLANK PAGE

7

BLANK PAGE

Permission to reproduce items where third-party owned material protected by copyright is included has been sought and cleared where possible. Every reasonable effort has been made by the publisher (UCLES) to trace copyright holders, but if any items requiring clearance have unwittingly been included, the publisher will be pleased to make amends at the earliest possible opportunity.

University of Cambridge International Examinations is part of the Cambridge Assessment Group. Cambridge Assessment is the brand name of University of Cambridge Local Examinations Syndicate (UCLES), which is itself a department of the University of Cambridge.